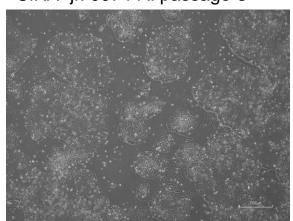
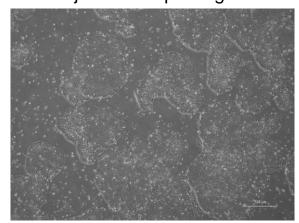
[CiRA-jk-0074] Morphology of iPSC colonies


CiRA -jk-0074-A: passage-3



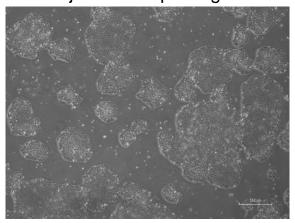
CiRA -jk-0074-B: passage-3




CiRA -jk-0074-C: passage-3



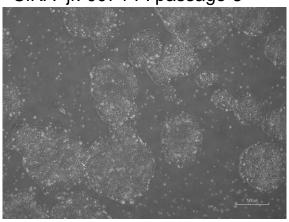
CiRA -jk-0074-D: passage-3



CiRA -jk-0074-E: passage-3



CiRA -jk-0074-F: passage-3



(All images were captured at 4x magnification)



This project was supported by AMED, Japan Agency for Medical Research as a research program of "Construction of comprehensive iPSC library on Japanese healthy donors".